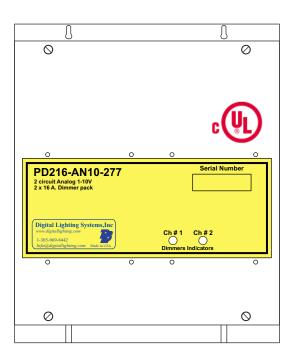


# **PD216-AN10-277** ANALOG 0-10 V

0-10V analog control 2 Channel x 4500 W Dimmer & Switch Packs 220/240/277 Volts operation



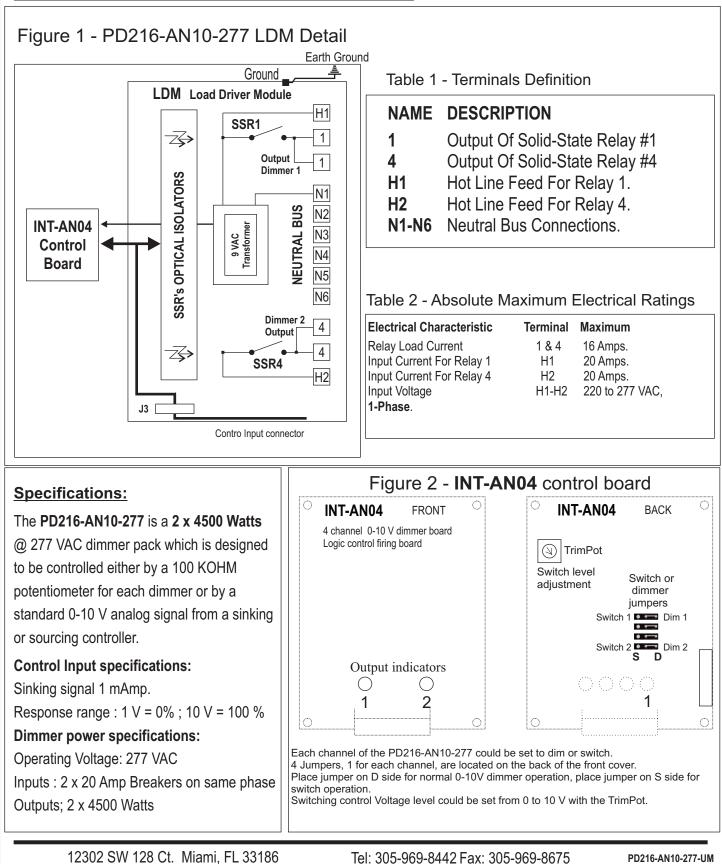
## **USER'S MANUAL**



Digital Lighting Systems, Inc.

## **PD216-AN10-277**

### PD216-AN10-277 Load Driver Module Information



2302 SW 128 Ct. Miami, FL 33186 Copyright © 2011 Digital Lighting Systems, All rights Reserved • Specifications are subject to change without notice. • Printed in U.S.A. 10/12 Digital Lighting Systems, Inc.

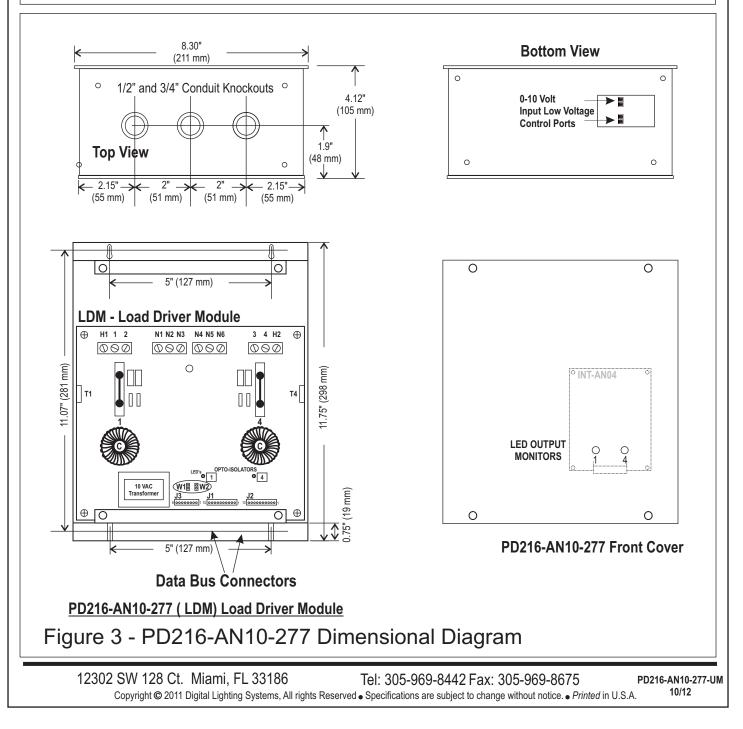
**PD216-AN10-277** 

#### **Enclosure Installation**

Surface mount the dimmer pack in a well ventilated area where the ambient temperature does not exceed 104° F for full load operation. Allow 2" of side clearance for proper air circulation and servicing. Installation clearance shall meet local and/or NEC code requirements. Enclosures may be attached to the wall or other mounting surface by holes in the heat sink flanges. Refer to the drawings below (FIGURE 3) for the correct dimensions. Conduit shall be pulled to the top of the dimmer packs.

## NOTE

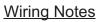
The **PD216-AN10-277** may create a slight buzzing noise and should not be located where this is objectionable.



# **PD216-AN10-277**

2x 4500 W @ 277V . Dimmer Pack User's Manual - Page 3

### PD216-AN10-277 General Wiring Instructions



#### □ DO NOT EXCEED 4500 W (16 Amps. ) per each dimmer @ 277VAC.

All wiring From control to dimmers is low voltage (NEMA Class 2)
PD216-AN10-277 dimmer packs may be fed by one or two 20 A

(maximum) branch circuits and may have up to two separately dimmed loads.

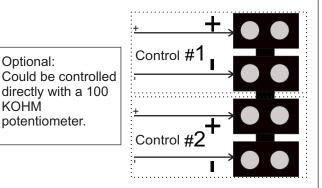
#### Both breakers must be on the same power phase.

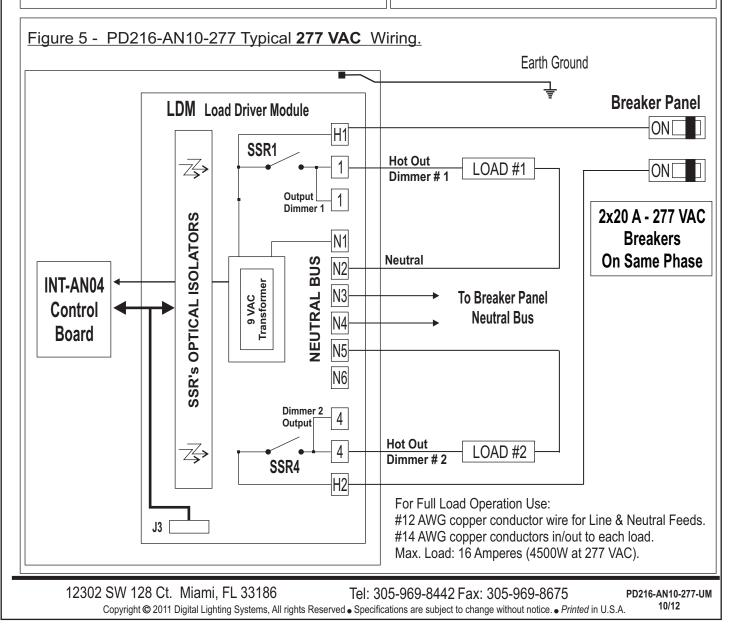
CAUTION: DO NOT attempt to parallel outputs to increase capacity.

- $\ensuremath{\square}$  Installations must conform to local and/or NEC code requirements.
- $\ensuremath{\square}$  Each load must have its own Neutral wire for full load operation.
- □ All line voltage wires must have copper conductors of adequate Gauge with 90° C wire insulation.
- D POWER EACH LOAD DIRECTLY BEFORE CONNECTING IT TO THE PD216-AN10-277 TO ENSURE PROPER WIRING.

#### <u>Figure 4 -</u> PD216-AN10-277 Typical Control Wiring.

#### Analog 0-10V Control inputs





#### LIMITED WARRANTY

**Digital Lighting Systems**, warrants to the purchaser that its products have been carefully manufactured and inspected and are warranted to be free from defects of workmanship and materials when used as intended. Any abuse or misuse contrary to normal operation shall void this warranty.

Digital Lighting Systems' obligation under this warranty shall be limited to replacement or repair of any units as shall within two years of date of invoice from **Digital Lighting Systems**, prove defective; and **Digital Lighting Systems** shall not be liable for any other damages, whether direct or consequential. **The implied warranties of merchantability and fitness for a particular purpose are limited to the duration of the expressed warranty**. Some states do not allow the exclusion of the limitation of incidental or consequential damages, so the above limitation or exclusion may not apply to you. This warranty gives you specific legal rights, you may also have other legal rights which vary from state to state.

Defective merchandise may be returned to **Digital Lighting Systems**, prepaid, after prior notification has been given and approval obtained for the return. To obtain prior approval for the return of the defective items, contact your local Digital Lighting Systems distributor, representative, or:

#### Digital Lighting Systems, Inc.

Attn: Customer Service Department 12302 SW 128 Ct. Bay #105 Miami, FL 33186 (305) 969-8442



Digital Lighting Systems, Inc. 12302 SW 128 Ct. Miami, FL 33186 www.digitallighting.com

Tel	305-969-8442
Fax	305-969-8675
e-m	info@digitallighting.com

Upon request, replacement unit(s) will be shipped as soon as available. Unless immediate shipment of replacement merchandise is requested, **Digital Lighting Systems** will not ship replacement merchandise until defective merchandise is received, inspected, and determined to be defective.

#### No labor charges in connection with warranty problems will be reimbursed by Digital Lighting Systems without prior written approval from the factory.

**Digital Lighting Systems** distributors and representatives have no authority to change this warranty without written permission.

**Digital Lighting Systems** reserves the right to determine the best method of correcting warranty problems.

Printed in U.S.A. November 2012

•••